

## LED Recessed Light (Adjustable)

LBE9120AU LBE9121AU





#### NOTES:

- 1. This specification is for our regular product specifications.
- 2. The right of final interpretation of this specification is reserved by International Building Supply Corporation.

### 1. Description

- LED Recessed Lights (Adjustable)
- Application: perfect for interior settings in commercial and residential usage (e.g., office, retail stores, restaurant, home, schools, etc.)

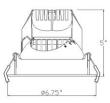
### 2. Characteristics

- Multiple certification: ETL/CE/RoHS
- Waterproof rating of IP20
- Dimming is available (0-10V)
- Clean and minimalist design with Aluminum
- CREE COB LED Chip
- Glare control/reflector to minimize visual glare
- Environmental-friendly & Energy-saving
- 5-years warranty



Dimensions

LBE9120AU



LBE9121AU

Product Image





### 3. Application

- o Offices
- o Retail stores
- $\circ$  Restaurant
- o Schools

### 4. Technical Parameters

Code	LBE 9120AU	LBE 9121AU
Power(W)	15W	20W
Input Current	DC 350mA	DC 500mA
Lumen Output	1325-1425lm	1949-2087lm
ССТ(К)	2700K to 5000K	
Dimming	0-10V	
Lamp Holder Model	Ceramic PCB	
Light Source Brand/Code	CREE CXA1512	CREE CXB1512
CRI	80	
Wire Connection Method	24# LED red black wire	
Housing Color	PS01, PB02, PW02	
Material	Aluminum	
Waterproof Rating	IP20	
Class		
Certification	ETL/CE/RoHS	
Warranty	5 Years	
Product Size (inches)	4.5ø*3.378	6.75ø*5



#### 5. Photometric Data

#### LBE9120AU

Color Temperature 3000K, 15W

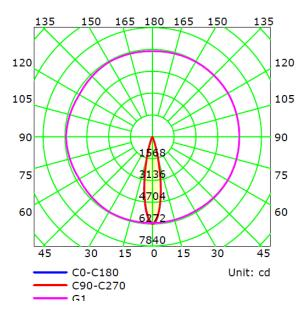
## **Luminaire Property**

Luminaire Category: LED RECESSED LIGHT Luminaire Manufacturer: IBS Lamp Description: CXA1512-3000K-M2 Lumens per Lamp: 1306 Luminous Width (mm): -92 Voltage: 35.8 V Power: 12.20 W

## **Photometric Results**

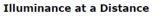
CIE Class: Direct Measurement Flux: 1015.6 lm Downward Ratio: 77.76% Luminaire Efficacy Rating (LER): 83 Max. Intensity: 6273.21 cd

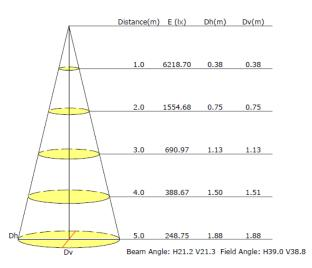
Luminous Intensity Distribution Curve



Luminaire Description: LBE-9120A Lamp Catalog: LED Number of Lamps: 1 Luminous Length (mm): -92 Luminous Height (mm): 75 Current: 0.342 A Power Factor: 1.000

Total Rated Lamp Lumens: 1306.0lm Efficiency: 77.76% Upward Ratio: 0.00% Central Intensity: 6218.7 cd Pos of Max. Intensity: H120 V1







LBE9121AU Color Temperature 3000K, 20W

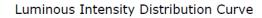
# **Luminaire Property**

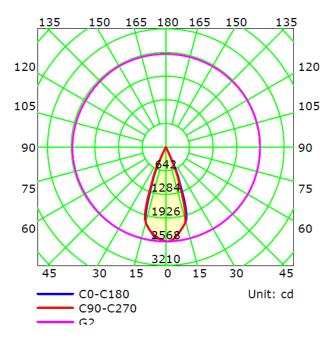
Luminaire Category: LED RECESSED LIGHT Luminaire Manufacturer: IBS Lamp Description: CXB1512-3000K-N2 Lumens per Lamp: 2082 Luminous Width (mm): -137.5 Voltage: 36.8 V Power: 18.10W

# **Photometric Results**

CIE Class: Direct Measurement Flux: 1015.7 lm Downward Ratio: 48.78% Luminaire Efficacy Rating (LER): 56 Max. Intensity: 2568.52 cd Luminaire Description: LBE-9121AU Lamp Catalog: LED Number of Lamps: 1 Luminous Length (mm): -137.5 Luminous Height (mm): 76.5 Current: 0.492 A Power Factor: 1.000

Total Rated Lamp Lumens: 2082.0lm Efficiency: 48.78% Upward Ratio: 0.00% Central Intensity: 2553.08cd Pos of Ma x. Intensity: H60 V2





Illuminance at a Distance

